WHAT ARE THE SYMPTOMS?

COMMON TMJ SYMPTOMS

ADVANCED ENT CARE

✓ Ear pain

✓ Sore jaw muscles

√ Temple/cheek pain

√ Jaw popping/clicking

✓ Locking of the jaw

✓ Difficulty in opening the mouth fully

✓ Frequent head/neck aches

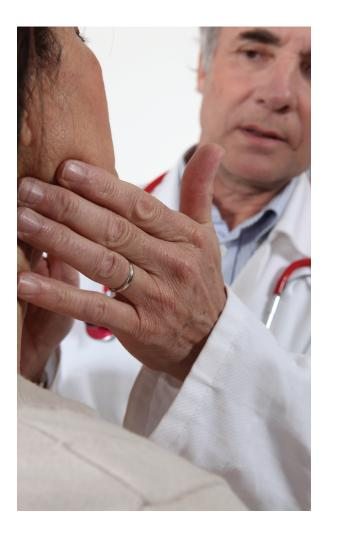
The pain may be sharp and searing, occurring each time you swallow, yawn, talk, or chew, or it may be dull and constant. It hurts over the joint, immediately in front of the ear, but pain can also radiate elsewhere. It often causes spasms in the adjacent muscles that are attached to the bones of the skull, face, and jaw. Then, pain can be felt at the side of the head (the temple), the cheek, the lower jaw, and the teeth.

A very common focus of pain is in the ear. Many patients come to the ear specialist quite convinced their pain is from an ear infection.

When the earache is not associated with a hearing loss and the eardrum looks normal, the doctor will consider the possibility that the pain comes from TMJ.

There are a few other symptoms besides pain that TMJ can cause. It can make popping, clicking, or grinding sounds when the jaw is opened widely. Or the jaw locks wide open (dislocated). At the other extreme, TMJ can prevent the jaw from fully opening. Some people get ringing in their ears from TMJ.

A "clicking" or "popping" sound or "locking of the joint" are common TMJ symptoms.



For over 30 years, the ENT doctors at **BergerHenry ENT Specialty Group** have provided an extensive array of individualized ear, nose, and throat treatments to patients in the metro Philadelphia area.

We are Board Certified Otolaryngologists and attending surgeons at Abington Surgical Center, Blue Bell Surgical Center, Chestnut Hill Hospital, Einstein Medical Center Montgomery, Mercy Suburban Hospital, and Roxborough Memorial Hospital.

UNPARALLELED EXPERIENCE, EXPERTISE, AND SERVICE IN THE FIELD OF ADVANCED ENT CARE.

Six Suburban Philadelphia Locations

East Norriton

BergerHenry ENT Center (610) 279-7878

Roxborough

Jamestown Medical Building (215) 482-3100

Chestnut Hill

Chestnut Hill Medical Building (215) 248-2400

Willow Grove

Regency Towers (215) 830-8620

Lansdale

Montella Crossing (215) 362-6700

Oaks (Phoenixville)

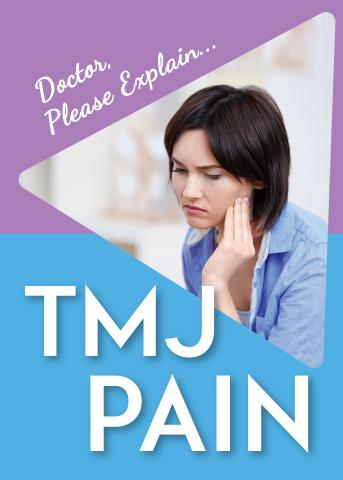
The Oaks Medical Center (484) 392-7230

BERGERHENRYENT.COM


© Copyright BergerHenry ENT Specialty Group



EXPERIENCE, EXPERTISE, AND SERVICE



EAR NOSE & THROAT - FACIAL PLASTIC SURGERY



WHERE IS THE TMJ AND HOW DOES IT WORK?

WHAT CAUSES TMJ PAIN AND DAMAGE TO THE JOINT?

HOW IS TMJ PAIN TREATED?

Doctor, Please Explain...

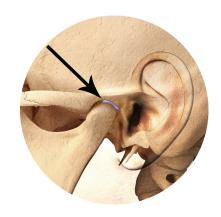
TMJ PAIN

Open your jaw all the way and shut it. This simple movement would not be possible without the Temporo-Mandibular Joint (TMJ). It connects the temporal bone (the bone that forms the side of the skull) and the mandible (the lower jaw).

Even though it is only a small disc of cartilage, it separates the bones so that the mandible may slide easily whenever you talk, swallow, chew, kiss, etc. Therefore, damage to this complex, triangular structure in front of your ear can cause considerable discomfort.

Where is the Temporo-Mandibular Joint?

You can locate this joint by putting your finger on the triangular structure in front of your ear. Then move your finger just slightly forward and press firmly while you open your jaw all the way and close it. You can also feel the joint motion in your ear canal.



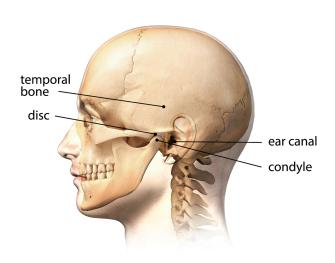
How does the Temporo-Mandibular Joint work?

When you bite down hard, you put force on the object between your teeth and on the Temporo-Mandibular Joint. In terms of physics, the jaw is the lever and the TMJ is the fulcrum. Actually, more force is applied (per square foot) to the joint surface than to whatever is between your teeth because the cartilage between the bones provides a smooth surface, over which the joint can freely slide with minimal friction.

Therefore, the forces of chewing can be distributed over a wider surface in the joint space and minimize the risk of injury. In addition, several muscles contribute to opening and closing the jaw and aid in the function of the TMJ.

What causes TMJ pain?

In most patients, pain associated with the TMJ is a result of displacement of the cartilage disc that causes pressure and stretching of the associated sensory nerves. The popping or clicking occurs when the disc snaps into place when the jaw moves. In addition, the chewing muscles may spasm, not function efficiently, and cause pain and tenderness.



What causes damage to the TMJ?

- ✓ Major and minor trauma to the jaw
- ✓ Teeth grinding
- ✓ Excessive gum chewing
- ✓ Stress and other psychological factors
- √ Improper bite or a malpositioned jaw
- **✓** Arthritis

How is TMJ pain treated?

Because TMJ symptoms often develop in the head and neck, otolaryngologists are appropriately qualified to diagnose TMJ problems. Proper diagnosis of TMJ begins with a detailed history and physical, including careful assessment of the teeth occlusion and function of the jaw joints and muscles. An early diagnosis will likely respond to simple, self-remedies:

- ✓ Rest the muscles and joints by eating soft foods
- ✓ Do not chew gum
- ✓ Avoid clenching or tensing
- ✓ Relax muscles with moist heat (1/2 hour at least twice daily)

In cases of joint injury, apply ice packs soon after the injury to reduce swelling. Relaxation techniques and stress reduction, patient education, non-steroidal anti-inflammatory drugs, muscle relaxants or other medications may also offer relief.

Other treatments for advanced cases may include fabrication of an occlusal splint to prevent wear and tear on the joint, improving the alignment of the upper and lower teeth, and surgery. After diagnosis, your otolaryngologist (ear, nose, and throat doctor) may suggest further consultation with your dentist and oral surgeries to facilitate effective management of TMJ pain.